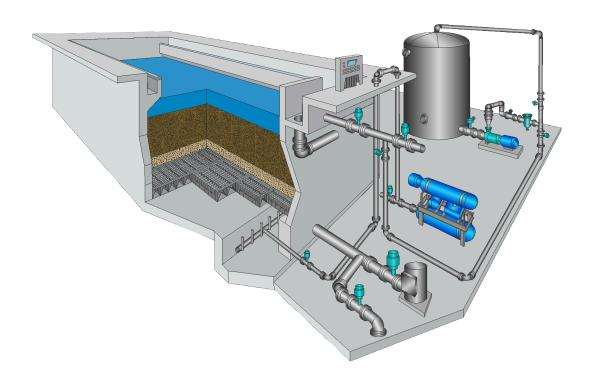


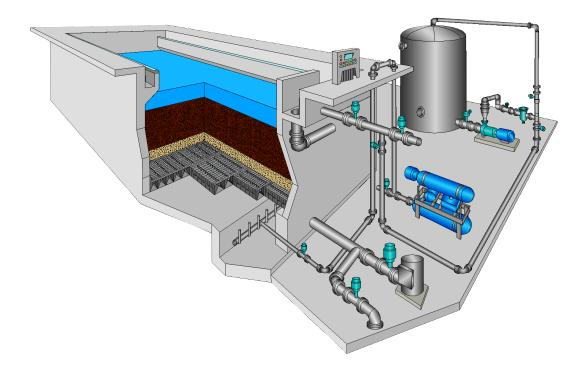
Leopold® elimi-NITE® Denitrification System Product Description

The Leopold® elimi-NITE® denitrification system harnesses the advantages of deep bed, mono-media filters to effectively and efficiently remove nitrogen in wastewater effluent. In addition to nitrogen, an elimi-NITE denitrification system can remove suspended solids. The Leopold elimi-NITE denitrification system is distinguished by a number of features and associated benefits.



www.motralec.com

The Anatomy of a Leopold® elimi-NITE® Denitrification System



Media

Hard, predominantly siliceous sand, either well-rounded or sub-angular, varying in size from 1.5 mm to 3.0 mm.

Support Gravel

Well-rounded, hard, predominantly siliceous gravel, varying in size from 1/8 in. to 3/4 in. (3 mm to 19 mm).

O Underdrain

Leopold® Type S® Universal® dual parallel lateral underdrain provides superior distribution of backwash water and air.

Air Header Piping

When air piping is required, it is made of stainless steel and designed to provide uniform distribution of air for air scour.

Weirs

Provided for the top of the washwater troughs to split the influent flow between filters, to distribute flow within the filter, and to remove backwash water uniformly from the filter.

1 Instrumentation

Leopold FilterWorx[™] controls developed specifically to control all aspects of filter operation.

G Valves

Both automated and manually operated valves control flow to and from the filters.

(A) Carbon Storage and Feed System

Usually designed to handle methanol, controls the carbon feed pace based on the amount of nitrate coming into the system.

Backwash Pumps

Supply backwash water to the filters for cleaning the filters and for gas release.

Air Blowers

Supply air for air scour during filter backwashing.

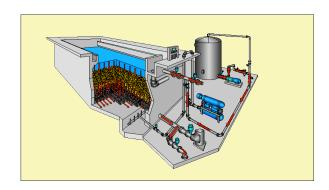
Mudwell Pumps

Pump the spent backwash water to a designated area for treatment of the spent backwash water.

How the elimi-NITE® Denitrification System Works

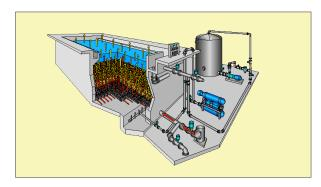
Normal Filter Cycle

- Methanol, or another carbon source, is added to the filter influent to provide an organic substrate for the denitrifying microbiological culture in the filter media.
- Nitrified effluent enters the filter and passes through the filter media, where it contacts the denitrifying culture.
- The culture metabolizes the nitrate, changing it to nitrogen gas that becomes embedded in the filter bed.



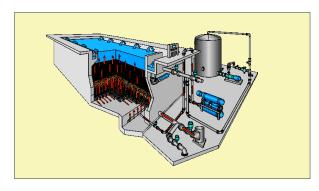
Nitrogen Release Cycle

- Small bubbles of nitrogen gas accumulate in the filter media, trapped by the media and the filter downward flow.
- A short backwash cycle–or "bump"–releases the trapped bubbles of nitrogen gas into the atmosphere.



Full Backwash Cycle

 A complete backwash cycle—performed as usual—cleans the media, removing influent suspended solids trapped during the normal filter cycle and some of the microbiology.



Features and Benefits

Biological Denitrification

 Converts nitrate-nitrogen to harmless nitrogen gas in an attached growth, microbiological system. Removes nearly all nitrate-nitrogen, achieving levels below 1 mg/liter.

Effluent Suspended Solids Removal

 is an efficient method for storing solids and handling wide swings in solids loading while providing long filter runs

Type S® Dual Parallel Lateral Underdrain

 Superior uniformity of backwash distribution and costeffective, efficient media cleaning, ensuring full use of the filter bed.

FilterWorx™ Control System

 PLC-based controls developed exclusively for optimum filter operation with unparalleled control and data logging capability. Close filter control is required for release of gases from the filter bed and backwash sequencing maintained to prevent loss of microbiology.

Engineered Filter Media® Products

 Silica media in a variety of sizes and shapes is available to provide efficient performance. The filter bed is engineered to specific effluent requirements.

Flexibility in Filter Design

 Not restricted to one type of filter layout based on underdrain design limitations. System can be designed to a variety of site conditions or to existing filter basins.

Sole Source Responsibility

 With most of the engineered components manufactured by Leopold and the remaining system items selected for quality and optimum performance, Leopold takes complete responsibility for total system function, providing assurance of proper and reliable operation.

Leopold Gold Tag™ Service

 Experienced technicians assist with installation, then provide follow-on assistance through start-up and commissioning. In addition, on-site piloting can be provided to demonstrate system performance, if required.

Call Leopold to learn more about how the elimi-NITE® denitrification system can deliver the results you require.

