# ITT

Vogel Pumpen

Vogel - Submersible Pumps Vogel - Submersible Pumps in Stainless Steel Design TVS

Engineered for life

PUMPENFABRI



# **VOGEL Submersible Pumps, Design TVS**



#### **Performance Range:**

- Capacity up to 170 m³/h (750 USgpm)
  - (1600 feet) Head up to 500 m Speed
    - 2900/3500 min<sup>-1</sup> (2900/3500 rpm)
- Motor power up to 150 kW (200 HP)

#### **Pump Sizes:**

8" Pump end for wells 8-10" depending on motor . .

	50 Hz	60 Hz
• TVS 8.1	50 m³/h	60 m³/h
<ul> <li>TVS 8.2</li> </ul>	70 m³/h	84 m³/h
<ul> <li>TVS 8.3</li> </ul>	90 m³/h	108 m³/h
<ul> <li>TVS 8.4</li> </ul>	125 m³/h	150 m³/h

#### Water Temperature:

- Standard 25/35°C (77/95°F)
- Versions up to 60°C (140°F) optional available

#### **Pumped Fluids:**

- Potable water
- Natural water
- Seawater (Material code Duplex WW required)
- Thermal water
- Mineral water
- Mine water
- Sand content max. 100 g/m<sup>3</sup>

#### **Applications:**

- Water supply and distribution in cities
- Wells in water plants and agriculture
- Water supply in breweries, food and beverage industries
- Cooling water in industry
- Irrigation in agriculture and sport facilities
- Water level control and dewatering in mines and construction sites
- Fountains and water parks

#### Materials:

Basic type in austenitic stainless steel (VV):

- Impellers and casings 1.4308
- Shaft 1.4057, coupling 1.4462

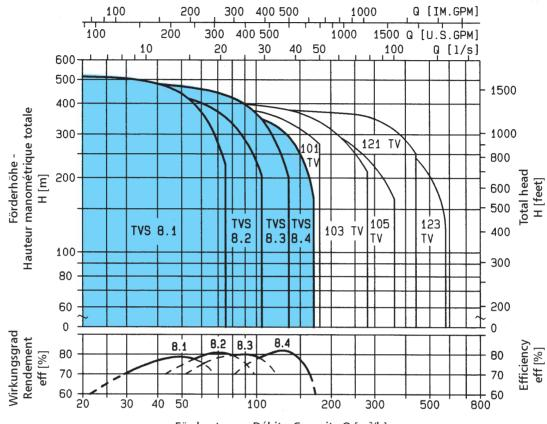
Optional type Duplex (WW):

- Impellers and casings 1.4517
- Shaft and coupling 1.4462
- Bearing rubber EPDM
- Wear rings POM Polyacetal Polymere

L

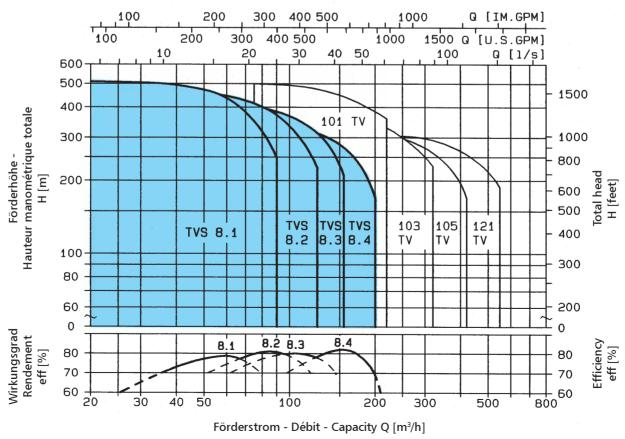


## **VOGEL Submersible Pumps, Design TVS** Performance Range 2900 r.p.m.



Förderstrom - Débit - Capacity Q [m³/h]







# **VOGEL Submersible Pumps, Design TVS**

#### Pump Technology:

New range of submersible borehole pumps in austenitic CrNi stainless steel, investment cast.

#### *Optional type WW Duplex 1.4517*

- New optimized hydraulics
- Improved efficiency
- Reduced life cycle costs

Enclosed impellers in CrNi stainless steel investment casted.

Type Duplex: Enclosed impellers and bowls in Duplex stainless steel investment cast.

Bowls with optimized hydraulic and mechanical design with integrated diffusers in CrNi stainless steel investment cast.

Suction casing in CrNi stainless steel, investment cast, optimized low loss flow into first stage impeller. Entrance protected by strainer in stainless steel.

Type Duplex: Suction casing in Duplex stainless steel, investment cast, suction strainer in Duplex stainless steel.



Discharge casing with incorporated non return valve, spring loaded, soft gasket, double guidance in rubber bushes applicable for vertical and horizontal installation. Optional version without valve available.

Slide bearings in each stage for optimal shaft guidance. Rubber (EPDM) / stainless steel 1.4057.

Type Duplex: Rubber (EPDM) / Duplex 1.4462.

Impellers fixed by conical locking sleeves made of Duplex 1.4462.

Dynamic wear ring made of POM (Polyacetal Polymer) for reduced internal losses and reduced wear.

Basic type: Shaft made of 1.4057, coupling made of 1.4462.

*Type Duplex: shaft and coupling made of 1.4462.* 

Motor connection for 6" and 8" motors according to Nema with splined shaft and up thrust bearing in suction casing, for 10" motors with cylindrical shaft end with key.



## **VOGEL Submersible Pumps, Design TVS**

#### **Pump Technology:**

#### Design features for improved reliability

- Completely made of investment cast stainless steel for
  - o increased corrosion resistance
  - $\circ$  improved wear resistance
  - o high efficiency
- Dynamic wear rings
  - o minimized internal losses
  - $\circ$  reduced wear in the clearance between impeller and casing
- Shaft, conical locking sleeves and pump coupling Duplex as standard
  - $\circ$  reduced corrosion
  - improved operational safety
  - o simplifies maintenance
- Slide bearings in each stage rubber bearing bush / Duplex
  - o improve smooth operation
  - o lubrication grooves for improved lubrication
  - o extended life time also at tough operating conditions
- Pumps with HYDROVAR (optional)
  - o optimized performance
  - o protect against unwanted operating conditions
  - o avoid need for trimmed impellers
  - improve life time due to operating conditions according to demand at reduced speed

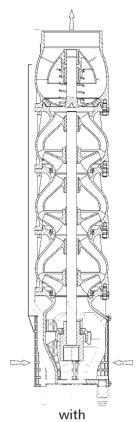
#### Design features for reduced operating costs

- High efficiency
  - new developed optimized hydraulics
  - investment castings with high quality of surface finish and minimal tolerances
  - o dynamic wear rings minimize internal losses
- HYDROVAR (optional)
  - o ptimized pump performance (adjustment according to effective demand)
  - o provides high potential for energy savings

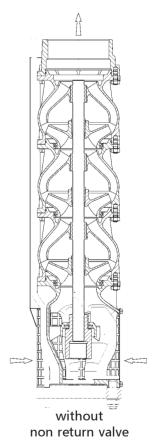
#### Design features for reduced installation costs

- Pumps with integrated non-return valve
   reduce installation costs
- Pumps for vertical and horizontal installation
   easy adjustment to individual conditions at site
- HYDROVAR (optional)
  - o eliminates expensive bypass arrangements or control valves

The new submersible pump model TVS are effective *"Engineered for life"*, providing our customers a long-time value, long-time reliability and durability.



non return valve





# **VOGEL Submersible Pumps, Design TVS**


#### Pump Technology:



Pump components geometry by FEA analysis (Finite Elemente Analysis) and extensive testing strictly optimized.

Resulting in a **new design** concept with minimized weight and machining.

By this new design concept even in case of using stainless steel material with excellent corrosion and wear resistance it is possible to provide a good price / perfomance relation with improved customer value.



New **"dynamic" wear ring design**. This new wear ring design provides the following advantages:

#### Design advantages for ease of start up

- large clearance at stand by (pressureless)
- POM (Polyacetal Polymer) avoids corrosion in the clearance area and blocking at stand by of the pump

#### Design advantages for reduction of the internal losses

- wear ring clearance during operation is dynamically reduced controlled by the pressure (head) generated by each stage, resulting in reduced internal losses at operation
- minimized internal losses improve hydraulic efficiency of the pump

#### Design advantages for reduction of wear

- operation with hydrodynamic lubrication
- by minimizing the internal losses (internal flow through wear ring clearance) automatically less solids (sand) contained in the fluid are carried into the wear ring area resulting in reduced wear
- conical wear ring gap at operation (enlarged in the direction of the flow) allowing easier flush out of particles from the clearance



Wear ring pressureless



Wear ring in operation



1

## Vogel Pumpen

# **VOGEL Submersible Pumps, Design TVS**

#### **Submersible Motors Technology:**

Semi wet type motors or canned motors / encapsulated motors

#### **Performance** Range:

Motor power: 6" design L6C: 4-37 kW (5,5- 50 HP)

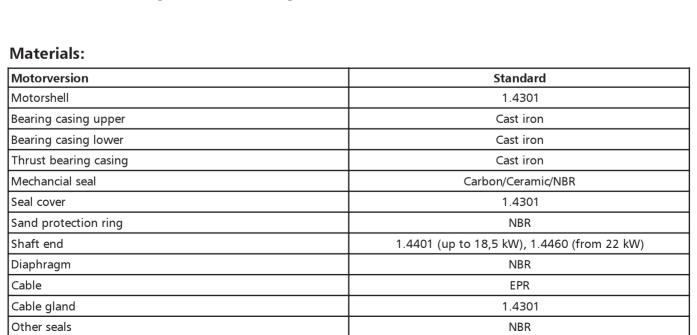
**Speed:** 2900/3500 min<sup>-1</sup> (2950/3550 rpm)

Voltage: 380 V - 415 V, 50 Hz / 460 V, 60 Hz Other voltages upon request

**Temperature:** 35°C (95°F), up to max. 60°C (140°F)

#### **Product Features:**

- Hermetically sealed stator, anti track, stator resin protected
- Removeable water thight lead connector
- Cable material according to drinking water regulations (KTW approved)
- Sand slinger and shaft seal for high performance in fluid containing sand
- High efficiency electrical design for low operation costs
- All motors prefilled and 100% tested
- Non contaminating water filled design







# **VOGEL Submersible Pumps, Design TVS**

#### Submersible Motors Technology:



Wet type motors - rewindable

#### **Performance** Range:

Motor Power: 6" design L6W: 4- 37 kW ( 5,5- 50 HP) 8" design L8W: 30- 93 kW ( 40-125 HP) 10" design L10W: 85-185 kW (125-250 HP) Speed: 2900/3500 min<sup>-1</sup> (2900/3500 rpm) Voltage: 380 V - 415 V, 50 Hz / 460 V, 60 Hz Other voltages upon request Temperature: 25°C (77°F), up to max. 60°C (140°F)

#### **Product Features:**

- Rewindable winding design
- Cable material according to drinking water regulations (WRAS approved)
- Sand slinger and shaft seal for high performance in fluid containing sand
- High efficiency electrical design for low operation costs
- All motors prefilled and 100% tested
- Non contaminating water filled design

#### Materials:

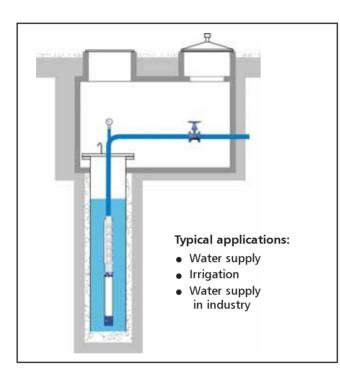
Motorversion	Standard	316 S	904 L
Motorshell	1.4301	1.4571	1.4539
Bearing casings	Cast iron	1.4408	1.4539
Thrust casing	Cast iron	1.4408	1.4539
Mechanical seal	Carbon/Ceramic/NBR	SiC/SiC/NBR	SiC/SiC/NBR
Seal cover	1.4301	1.4401	1.4539
Shaft end	1.4021 - 6" and 1.4462 - 8" and 10"	1.4462	1.4462
Diaphragm	EPDM	EPDM	EPDM
Cable	EPR	EPR	EPR
Other gaskets	NBR	NBR	NBR



# **VOGEL Submersible Pumps, Design TVS**

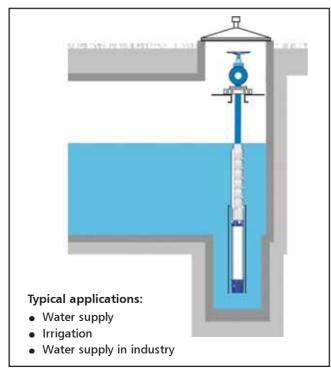
#### **Applications:**

**Vertical installation in a well (borehole)** pump directly arranged on discharge pipe.




# Vertical installation in water reservoir (pump sump).

Pump with cooling shroud assembled on discharge pipe.

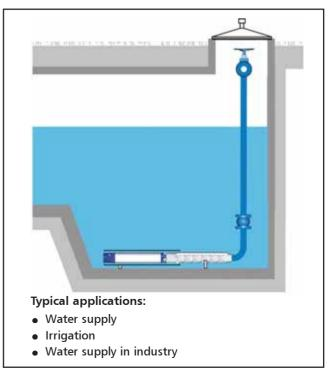


Pumps in horizontal filter well.



# Horizontal installation in water reservoir (pump sump).

Pump with cooling shroud mounted on brackets at basin bottom.

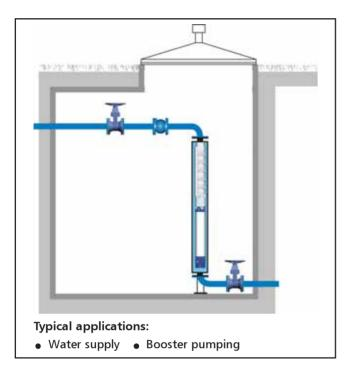




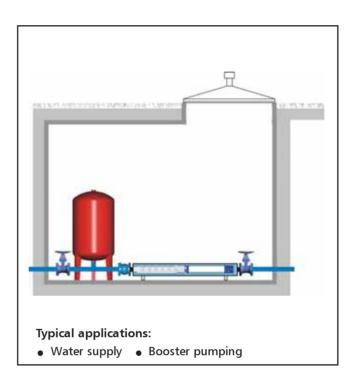
# **VOGEL Submersible Pumps, Design TVS**

#### **Applications:**

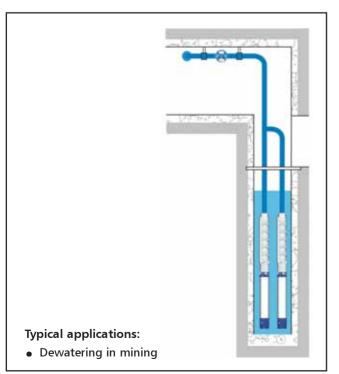
Vertical installation in pressure shroud as booster pump in dry mounting.



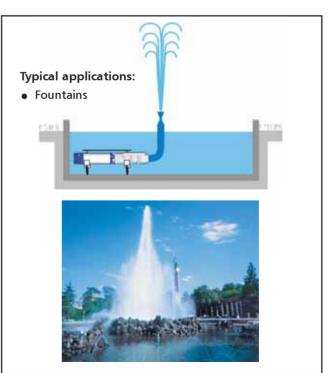
Horizontal installation in pressure shroud as booster pump in dry mounting.



#### Vertical installation in cavern.



# Horizontal installation in open sumps or basins.







# **VOGEL Submersible Pumps, Design TVS**

#### **Applications with HYDROVAR:**

# Hydrovar - pump control system that reduces life cycle costs and improves reliability.

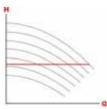
Hydrovar for mounting on the wall – the solution for varying the speed of clear water submersible pumps.

By optimising the pump performance to match the system requirements, significant advantages are gained

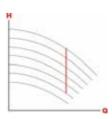
- Energy savings up to 50%
- Low installation costs, since control valves, bypass pipework, switch and control panels can be omitted
- Soft start & stop to limit current peaks and prevent water hammers
- Built in pump protection (dry run, overvoltage, undervoltage, overload, phase loss)
- Fixed minimum speed to ensure the lubrication of the bearings
- Adjustable switching frequency between 2,5 and 8 kHz
- Multi-pump management up to 4 units can be connected to one system
- Patented pump control to stop the pump at zero demand immediately
- Hydrovar units are available from 2,2 kW up to 45 kW for mounting directly on the wall
- Higher power ratings can be covered by using the HYDROVAR Smart controller in combination with any standard frequency converter -Hydrovar functionality without power limitation
- Wide range of applications (water supply, irrigation, filter systems)



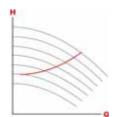




Constant Pressure



Constant Flow





System Curve

Actuator Mode

Engineered for life

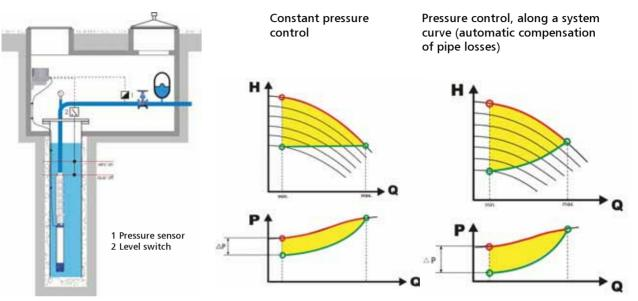
11



# **VOGEL Submersible Pumps, Design TVS**

#### **Applications:**

Pump regulation according to pressure with automatic switch off at zero consumption level (Vogel Patent).



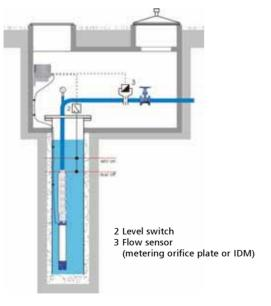
#### **Application:**

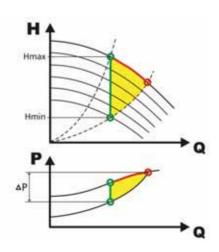
Drinking water- and irrigation installations, where constant system pressure is required at highly fluctuating consumption.

#### Advantages:

Energy saving compared with throttle controls or bypass regulator in part load operation up to 70%.

#### **Constant flow control**





#### Application:

All filter system versions for constant filter loads, regardless to different pressure and contamination levels.

#### Advantages:

Prevention of excess flow rates and cavitation and energy savings compared with throttle controls up to 50%.

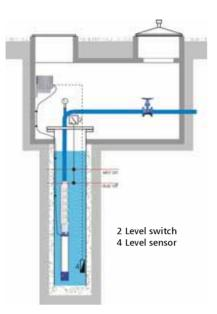
# **VOGEL Submersible Pumps, Design TVS**

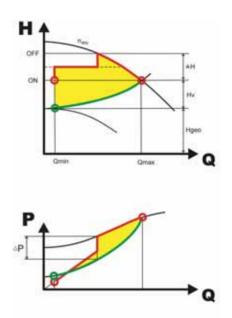
## **Applications:**

ιтт

I

## Constant level regulation in a well





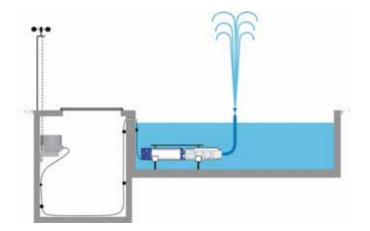
Advantages: Continuous operation, energy saving up to 50%.

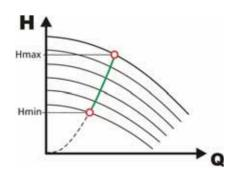
#### **Application:** Adapting of t

Adapting of the flow to an actual pump, productiveness of the well.

#### Water fountain control

High windspeed reduces pump speed and pressure drop eliminates fountain over spray.







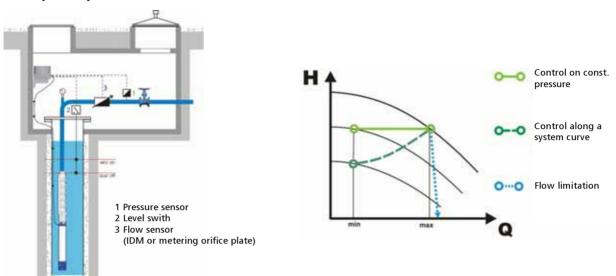
1

# **VOGEL Submersible Pumps, Design TVS**

#### **Applications:**

Control according to 2 criteria:

Constant pressure control or according to system curve with limitation of maximum flow rate (superimposed flow control).



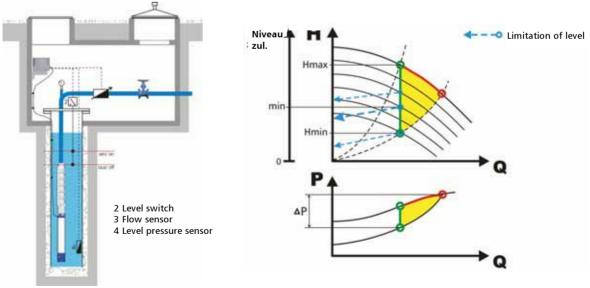
#### **Application:**

Water-, supply-, coolingwater and irrigation pumps at limited productiveness of the well.

#### Advantages:

Prevention of excess quantities and cavitation at simultaneous reduction in partial load operation.

# Constant flow control with limitation of a minimum level (superimposed level regulation).



#### **Application:**

Systems with highly fluctuating pump delivery rates (e.g. filter systems and tank charging), where a minimum level in the extraction tank should not be undercut.

#### Advantages:

Continuous pump operation, at varying productiveness of the well.

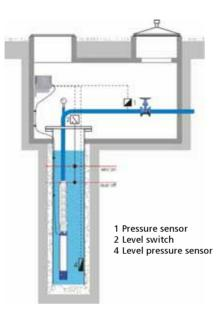


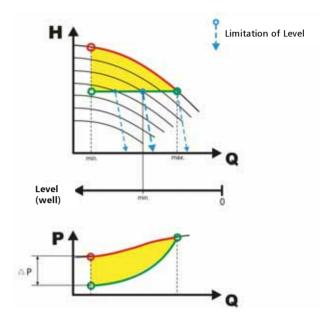
# VOGEL Submersible Pumps, Design TVS

#### **Applications:**

T

#### Pressure control with simultaneous limitation of minimum supply pressure.





#### **Application:**

Supply systems for service and drinking water with highly fluctuating consumption, where minimum supply pressure should not be undercut (without pump stop).

#### Advantages:

Continuous pump operation, no inadmissible sinking of the level in the well.

#### Pumpenfabrik ERNST VOGEL GmbH

A-2000 Stockerau Ernst Vogel-Straße 2 Telefon: ..43-2266-604 Telefax: ..43-2266-65311 E-Mail: info@vogel.itt.com www.vogel-pumpen.com Liability of manufacturer and/or supplier The mentioned limits of operation and/or application are only a general information and may not be applied for every case. The permitted range of operation and/or application for the specific case is to be obtained from our acknowledgement of order and/or the instructions for installation, operation and maintenance, sent with the goods.



**Liste 3300.1.B** 6/2007-e