

Flygt Submersible Pumps

AVAILABLE FOR RENTAL AND SALE



www.motralec.com / service-commercial@motralec.com / 01.39.97.65.10

Flygt BIBO 2800 Series

Last pump standing

You need your pump to keep pumping; in all environments and in all situations. We know what you need and here are some features that experience tells us you're going to like.



Wide base and low discharge

More stability with less risk of the pump tipping over.



Sealed off terminal board

To protect the pump from consequential damage.



Strainer bottom with shock absorbers

Rubber shock absorbers provide impact protection. Strainer holes prevent obstruction due to large debris while the strainer bottom offers an easy-to-grip design with less risk of a drop.

Adjustable handle

Change height to suit lifting device.



Protected cable entry Less risk of cable damage when handling the pump.

Flygt SUBCAB®

Superior mechanical strength for dependable long-term sealing in the cable entry.

Service with a smile

You want to spend as little time servicing your pumps as possible. Thanks to easy impeller adjustment and few parts, the Flygt BIBO series brings a high level of simplicity to service. Once you know one pump in the series you'll know them all.



Single impeller-adjustment screw

Fast and easy impeller-adjustment restores clearances to near-original condition, thereby increasing pump performance.



Plug-in[™] seal with aluminum housing

The unique aluminum one-piece Plug-in[™] seal provides a perfect fit and fast, simple replacement. It features Active Seal™ for zero leakage into the stator housing and uses superior quality seal ring materials.


Inspection cover Q

No need to loosen the top from the stator with fast access to the iunction box.

External inspection and oil plugs

Quick service check, less downtime, no unnecessary disassembly.





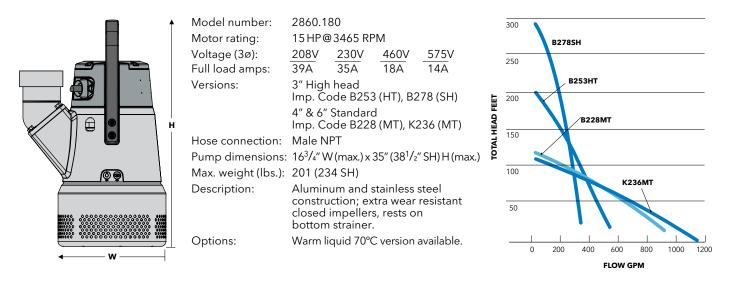






ŵww.motralec.comi/setivice-commercial@motivitec.coms%0finder.coms%0finder.com

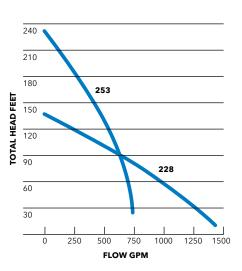
BS/KS 2860



BS 2870

	4
← W	

Model number: Motor rating:	2870.180 27 HP @ 3490 RPM			
Voltage (3ø): Full load amps:	230V 61A	460V 31A	575V 25A	
Versions:	4" High head Imp. Code 253			
	6" Standard Imp. Code 228			
Hose connection:	Male NPT			
Pump dimensions:	20″ W (max.) x 39″ H (max.)			
Max. weight (lbs.):	339			
Description:	Aluminum and stainless steel construction; extra wear resistant closed impellers; rests on bottom strainer.			
Options:	Warm liquid 70°C version available.			



15