

4 rue Lavoisier . ZA Lavoisier . 95223 HERBLAY CEDEX Tel.: 01.39.97.65.10 / Fax.: 01.39.97.68.48

Demande de prix / e-mail : service-commercial@motralec.com

www.motralec.com





VLT® Power Options Sine-wave filter



The perfect solution for:

- Applications with older motors
- Aggressive environments
- Applications with frequent braking

Range

3 x 200 - 500 V 3 x 525 - 690 V

phase-to-phase motor voltage. Sine-wave Filters reduce motor insulation stress and switching

Sine-wave Filters provide a sinusoidal

acoustic noise from the motor. Bearing currents are also reduced, especially in larger motors. This filter does not operate in common mode and the leakage currents are not reduced, therefore it does not enable the use of unlimited motor cables lengths.

Prevent disturbing pulses

Sine-wave reactors prevent disturbing pulses to be transmitted to downstream motors. Capacitances in screened motor supply cables e.g. can otherwise cause high oscillating circuit currents through motor bearings, vaporising lubricant and causing damage to the bearings The eddy current losses in the motor can also be minimised in this manner.

Protects the drive

In addition to protecting the motor, the sine-wave filter also provides protection for the inverter, because the lower pulse load is reflected in lower semiconductor losses.

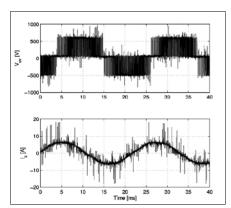
Advantages:

- Protects the motor against dU/dt stress which prolongs the lifetime
- Lower the frequency depending losses in the motor, eddy current losses and stray flux losses
- Diminishing acoustic switching noise on the motor
- Reduces semi conduct losses in the drive with long motor cables
- Decrease electromagnetic radiated emissions on unshielded motor
- Reduce voltage peaks
- Reduce electrical discharges in the motor construction thus prolonged bearing life time

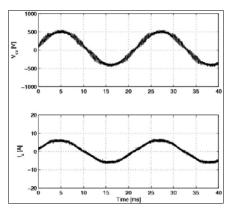
Features	Benefits
Reduce voltage peaks in motor	Prevent flashover in motor windings
Diminish over voltages and voltage spikes caused by cable reflections	Protects the motor insulation against premature aging
Reduces dU/dt stresses	Increases motor service interval
Lower the magnetic interference propagation on surrounding cables and equipment	Troublefree operation
Eliminates accustic noise in motor	Boiseless operation
Reduces high frequent losses in motor	Prolongs service interval of motor







Voltage and current without filter

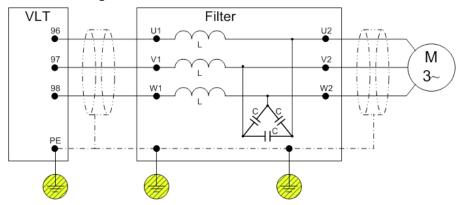


Voltage and current with filter

Specifications

Voltage rating	3 x 200 - 500 V and 3 x 525 - 690 V
Nominal current I _N @ 50 Hz	2.5 – 1200 Amp for higher power modules can be paralleled
Motor frequency	6-60 Hz without derating 120 Hz with derating
Ambient temperature	-25° to 40°C without derating
Min. switching frequency	f _{min} 1,5 kHz – 5 kHz depending on filter type
Max. switching frequency	f _{max} 8 kHz
Overload capacity	150 % for 60 sec every 10 min.
Enclosure degree	IP00 and IP20
Approvals	CE, UL508

Connection diagram



				i		
	Currents		Cabinet	Dimensions		
	500V	690V		Hight	Width	Depth
	[A]	[A]		[mm]	[mm]	[mm)
0]	2,5-4,5		A1	181	75	205
[IP20]	8-10		A2	246	90	205
			A3	246	120	205
₹	17		A4	246	130	205
Mount	24		B1	260	150	260
≥	38	13	B2	380	150	260
Wall			В3	285	170	260
>	48		B4	460	170	260
	62-75		B5	540	170	260
			F1	463	610	440
[IP21]	115-180	28-115	F2	522	640	500
			F3	522	670	500
ב ב			F4	602	740	550
٩			F5	602	770	550
o l	260-480	165-260	F6	782	910	650
Floor Mount			F7	856	1150	860
_	660-1200	303-940	F8	1152	1260	800
		1320	F9	1302	1304	860



4 rue Lavoisier . ZA Lavoisier . 95223 HERBLAY CEDEX Tel. : 01.39.97.65.10 / Fax. : 01.39.97.68.48 Demande de prix / e-mail : service-commercial@motralec.com